





New Switch. It is not straight since the nut is not installed on the back and it rotates freely but is secure due to friction.

LED Strips Under the Panel Lip



Beginning of LED and Location of Where the Wire Goes into the Panel







This is reflection of the lights on the camera lens

LED Connection Point and Where the Second LED Strip Begins

Second LED Strip (Small Extension Piece)

Second and the second s Second se

anne (Sand) anne (Sand)





Cargo Area with LED Lights - Passenger Side



This is reflection of the lights on the camera lens





Cargo Area with LED Lights - Drivers Side

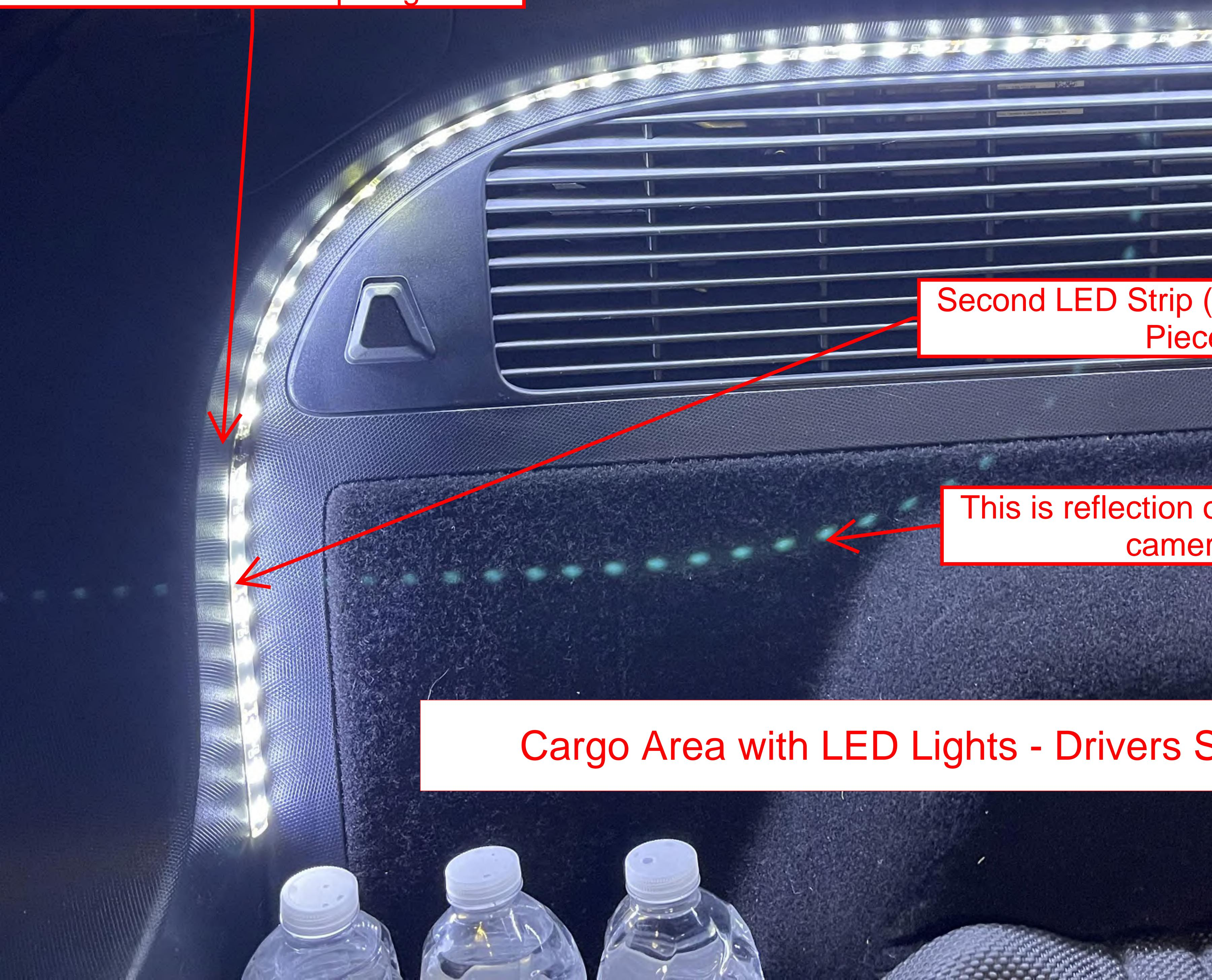
Beginning of LED and Location of Where the Wire Goes into the Panel



This is reflection of the lights on the camera lens



LED Connection Point and Where the Second LED Strip Begins



LED Strips Under the Panel Lip

Cargo Area with LED Lights - Drivers Side

Second LED Strip (Small Extension Piece)

This is reflection of the lights on the camera lens